## AUTONOMOUS)

	the Meeting	XVI Result Passing Board	Ref. No.	Circular dated May 11, 2023	3			
Platform		Offline	Date	May 12, 2023 Tim	ne	09.45 A	M	
Members	s Present	(Director), Mr. D. V. Shann	nukesh (CE), na (BS & H),	i/c, JNTU - GV, AP (Univer Dr. Srinivas Rayudu (CSE), I , Dr. R. Priya Vaijayanthi (CS	Dr. R. S. R. Kı	ishnam Naid	u (EEE), Dr. P. N. E.	
Grant of	Leave of Absence	Dr. B. Siva Prasad, HoD (E	CE)					
SI. No.	Points Discusse	d						
1		ninations presented the result year 2022-2023, 2021-2022 a		gular & Supplementary pertain 1.	ning to B. Tech	. & MBA for I	the students admitted	
2	Ratified the seme	Contraction of the second se	ar) and I M.T	ech. results (Regular) of the st	tudents admitte	ed during the	academic year 2022	
3	All the members approved the results as follows/presented and enclosed and the Controller of Examinations is requested to announce the results accordingly to the students while making the following suggestions.							
	The pass percent	e pass percentage pertaining to supplementary examinations of few programs are found to					Target Date	
4		Hence, the respective chairp		equested to take appropriate a		Ds	For the next supplementary Examinations	
5	The chairpersons examinations	are requested to ensure t	hat all the r	registered students appear fo	or the All Ho	Ds	For the next supplementary Examinations	
6	Suggested to explore the option of receiving assessment in like IIM, Vizag and other Central Universities and eventually of P. G. students, especially MBA.					TPO, HoD	Forthcoming MBA exams	
U	or P. G. students,		To apply for research centre to JNTU-GV for the programs of			of		

G. Kalyan 2/05/13 Contremere of Examinations NSRIT (A) Visakhapatnam

N.S. Raju as the depending (A) Sontyam, Vi. a hapatnam-531173


#### XVI Result Passing Board

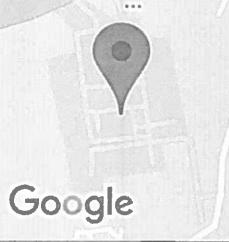
May 12, 2023

#### Signature Statement

S. No.	Members Present	Designation	Signature
1	Dr. J. Raja Murugadoss	Director, NSRIT	and Citleston S.
2	Dr. K. Chandra Bhushana Rao	DAP (i/c) JNTU - GV, VZM. (University Representative)	121092023
3	Dr. G. Kalyani	Controller of Examinations, (Autonomous)	gayorho
4	Dr. R.S.R. Krishnam Naidu	HoD_EEE	BODONED 12/5/23
5	Dr. P. N. E. Naveen	HoD_Mechanical Engineering	N :205 223
6	Br. B. Sravan Kumar (itc)	HoD_ECE	Graped Leave of Aster
7	Dr. V. Krishna	HoD_BSH	Huelle 12[5123
8	Dr. V. Bala	HoD_MBA	VBS N.V. By Shorts
9	Dr. Srinivasa Rayudu	HoD_CSE	@ Spetolos
10	Dr. R. Priya Vaijayanthi	HoD_CSE(AI & ML)	1-1 - 12/5/23
11	Dr. K. Madhavi	HoD_CSE(Data Science)	& W2 12/5/2023
12	Mr. D. V. Shanmukesh	HoD_Civil Engineering	Burn 133

1





Sontyam, Andhra Pradesh, India V79W+R79, Sontyam, Andhra Pradesh 531173, India Lat 17.869738° Long 83.29578° 12/05/23 10:04 AM

#### **ACCREDITATION & RECOGNITION**

1





## XVI Result Passing Board May 12, 2023 (Friday), 09:45 AM

#### Members of the Result Passing Board

#### **Members Present**

- 1. Dr. J. Raja Murugadoss, Director, NSRIT
- 2. Dr. G. Kalyani, Controller of Examinations
- 3. Dr. Srinivas Rayudu, Chairperson, BoS (CSE)
- 4. Dr. R. Priya Vaijayanthi, Chairperson, BoS (CSE AI & ML)
- 5. Mr. N. Sravan Kumar (i/c), Chairperson, BoS (ECE)
- 6. Dr. K. Madhavi, Chairperson, BoS (CSE Data Science)
- 7. Dr. P. N. E. Naveen, Chairperson, BoS (Mechanical Engineering)
- 8. Dr. R. S. R. Krishnam Naidu, Chairperson, BoS (EEE)
- 9. Dr. V. Krishna, Chairperson, BoS (Basic Sciences & Humanities)
- 10. Mr. D. V. Shanmukesh, Chairperson, BoS (Civil Engineering)
- 11. Dr. V. Bala, Chairperson, BoS (MBA)

#### **University Nominee**

 Dr. K. Chandra Bhushana Rao, DAP (i/c), JNTU – GV, AP (University Representative)

2

NSRIT

#### **Grant of Leave of Absence**

1. Dr. B. Siva Prasad, Chairperson, BoS (ECE)

#### Agenda

#### Agenda

- ➢ B. Tech. Semester V (Admitted during the Academic Year 2020 2021) Supplementary
- ➢ B. Tech. Semester III (Admitted during the Academic Year 2021 2022) Supplementary
- ▶ B. Tech. Semester III (Admitted during the Academic Year 2020 2021) Supplementary
- ▶ MBA Semester III (Admitted during the Academic Year 2021 2022) Regular
- ▶ MBA Semester III (Admitted during the Academic Year 2020 2021) Supplementary
- ▶ MBA Semester I (Admitted during the Academic Year 2022 2023) Regular
- ▶ MBA Semester I (Admitted during the Academic Year 2021 2022) Supplementary
- ➢ MBA Semester I (Admitted during the Academic Year 2020 − 2021) − Supplementary
- Ratification of semester I B. Tech. & M.Tech results (Regular) of the students admitted during the academic year 2022 2023

3

## Result Passing Board (Supplementary) U. G. Program (Semester V under Autonomous) – 2020 Admitted Batch Department of Civil Engineering

No.	Course Title	No. of Students Registered	No. of Students Appeared	No. of Students Passed	No. of Students Failed	Registered Pass %	Appeared Pass %
1	Structural Analysis	04	04	03	01	75.00	75.00
2	Foundation Engineering	01	01	01	00	100.00	100.00
3	Data Structures and Algorithms	02	02	02	00	100.00	100.00
4	Machine Learning for Engineers	01	01	01	00	100.00	100.00
	Overall Pass Percentage	04	04	03	01	75.00	75.00

4

## Result Passing Board (Supplementary) U. G. Program (Semester V under Autonomous) Department of Computer Science and Engineering

No.	Course Title	No. of Students Registered	No. of Students Appeared	No. of Students Passed	No. of Students Failed	Registered Pass %	Appeared Pass %
1	Java Programming	06	06	01	05	16.67	16.67
2	Artificial Intelligence	01	00	00	00	00.00	00.00
3	Object Oriented Analysis and Design	08	08	06	02	75.00	75.00
4	Architectures and Algorithms of IoT	02	02	01	01	50.00	50.00
	Overall Pass Percentage	11	10	06	04	54.55	60.00

5

## Result Passing Board (Supplementary) U. G. Program (Semester V under Autonomous) Department of Computer Science and Engineering (AI & ML)

No.	Course Title	No. of Students Registered	No. of Students Appeared	No. of Students Passed	No. of Students Failed	Registered Pass %	Appeared Pass %
1	Theory of Computation	03	03	02	01	66.67	66.67
2	Artificial Intelligence	01	01	01	00	100.00	100.00
3	High Performance Computing	01	01	01	00	100.00	100.00
4	Cloud Computing Essentials	01	01	01	00	100.00	100.00
	Overall Pass Percentage	04	04	03	01	75.00	75.00

6

## Result Passing Board (Supplementary) U. G. Program (Semester V under Autonomous) Department of Computer Science and Engineering (DS)

No.	Course Title	No. of Students Registered	No. of Students Appeared	No. of Students Passed	No. of Students Failed	Registered Pass %	Appeared Pass %
1	Theory of Computation	01	01	00	01	00.00	00.00
2	Big Data	01	01	01	00	100.00	100.00
3	Machine Learning	02	02	02	00	100.00	100.00
	Overall Pass Percentage	03	03	02	01	66.67	66.67

7

## Result Passing Board (Supplementary) U. G. Program (Semester V under Autonomous) Department of Electronics and Communications Engineering

No.	Course Title	No. of Students Registered	No. of Students Appeared	No. of Students Passed	No. of Students Failed	Registered Pass %	Appeared Pass %
1	Analog and Digital Communications	01	01	01	0	100.00	100.00
2	Linear and Digital Integrated Circuit Applications	04	04	04	0	100.00	100.00
3	Antennas and Wave Propagation	05	05	05	0	100.00	100.00
4	Electronics Measurements and Instrumentation	04	04	04	0	100.00	100.00
5	Urban Environmental Service	01	01	01	0	100.00	100.00
6	Data Structures and Algorithms	01	01	01	0	100.00	100.00
7	Linear & Digital IC Applications Laboratory	01	01	01	0	100.00	100.00
8	Analog & Digital Communications Laboratory	01	01	01	0	100.00	100.00
	Overall Pass Percentage	08	08	08	0	100.00	100.00

8

## Result Passing Board (Supplementary) U. G. Program (Semester V under Autonomous) Department of Electrical and Electronics Engineering

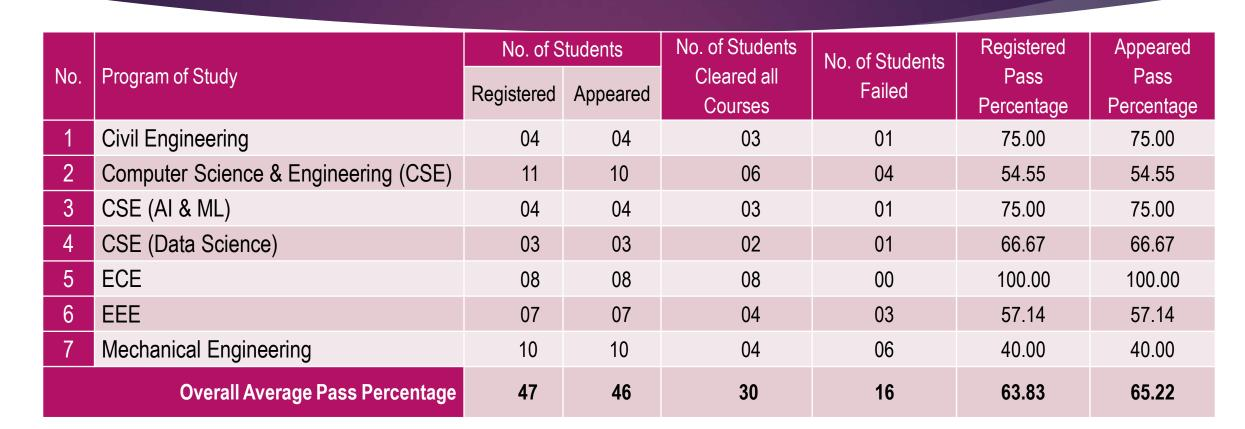
No.	Course Title	No. of Students Registered	No. of Students Appeared	No. of Students Passed	No. of Students Failed	Registered Pass %	Appeared Pass %
1	Power Distribution and Distributed Generation	04	04	04	00	100.00	100.00
2	Power Electronics	02	02	01	01	50.00	50.00
3	Digital System Design	06	06	03	03	50.00	50.00
4	Digital Control Systems	01	01	01	00	100.00	100.00
5	Nano Technology	01	01	01	00	100.00	100.00
	Overall Pass Percentage	07	07	04	03	57.14	57.14

9

## Result Passing Board (Supplementary) U. G. Program (Semester V under Autonomous) Department of Mechanical Engineering

No.	Course Title	No. of Students Registered	No. of Students Appeared	No. of Students Passed	No. of Students Failed	Registered Pass %	Appeared Pass %
1	Dynamics of Machinery	07	07	03	04	42.86	42.86
2	Design of Machine Elements - I	06	06	04	02	66.67	66.67
3	Metal Cutting and Machine Tools	02	02	02	00	100.00	100.00
4	Unconventional Machining Process	03	03	02	01	66.67	66.67
5	Data Structures and Algorithms	03	03	02	01	66.67	66.67
6	Machine Learning for Engineers	01	01	01	00	100.00	100.00
7	Introduction to Database Management Systems	01	01	00	01	00.00	00.00
8	Dynamics of Machinery Lab	01	01	01	00	100.00	100.00
9	Metal Cutting and Machine Tools Lab	01	01	01	00	100.00	100.00
	Overall Pass Percentage	10	10	04	06	40.00	40.00

### Result Passing Board (Supplementary) U. G. Program (Semester V under Autonomous) Overall Pass Percentage



11

#### Result Passing Board (Supplementary) U. G. Program (III Semester under Autonomous) – (2021 Admitted) Department of Civil Engineering

No.	Course Title	No. of Students Registered	No. of Students Appeared	No. of Students Passed	No. of Students Failed	Registered Pass %	Appeared Pass %
1	Numerical Methods and Transforms	03	03	01	02	33.33	33.33
2	Surveying	02	02	01	01	50.00	50.00
3	Strength of Materials	03	03	01	02	33.33	33.33
4	Fluid Mechanics	02	02	01	01	50.00	50.00
	Overall Pass Percentage	04	04	02	02	50.00	50.00

#### Result Passing Board (Supplementary) U. G. Program (III Semester under Autonomous) – (2021 Admitted) Department of Computer Science and Engineering

No.	Course Title	No. of Students Registered	No. of Students Appeared	No. of Students Passed	No. of Students Failed	Registered Pass %	Appeared Pass %
1	Mathematical Foundations of Computer Science	04	04	01	03	25.00	25.00
2	Design and Analysis of Algorithms	09	08	07	01	77.78	87.50
3	Database Management Systems	02	02	00	02	00.00	00.00
4	Object Oriented Programming Through C++	16	15	06	09	37.50	40.00
5	Computer Organization	07	07	01	06	14.29	14.29
6	Database Management Systems Lab	02	02	02	00	100.00	100.00
7	Object Oriented Programming Through C++ Lab	03	03	03	0	100.00	100.00
	Overall Pass Percentage	22	20	10	10	45.45	50.00

13

#### Result Passing Board (Supplementary) U. G. Program (III Semester under Autonomous) – (2021 Admitted) Department of Computer Science and Engineering (AI & ML)

No.	Course Title	No. of Students Registered	No. of Students Appeared	No. of Students Passed	No. of Students Failed	Registered Pass %	Appeared Pass %
1	Object Oriented Programming Through C++	01	01	00	01	00.00	00.00
	Overall Pass Percentage	01	01	00	01	00.00	00.00

14

Result Passing Board (Supplementary) U. G. Program (III Semester under Autonomous) – (2021 Admitted) Department of Computer Science and Engineering (DS)

No.	Course Title	No. of Students Registered	No. of Students Appeared	No. of Students Passed	No. of Students Failed	Registered Pass %	Appeared Pass %
1	Mathematical Foundations of Computer Science	01	01	00	01	00.00	00.00
2	Foundations of Data Science	02	02	01	01	50.00	50.00
3	Object Oriented Programming Through C++	05	05	04	01	80.00	80.00
4	Computer Organization	01	01	01	00	100.00	100.00
	Overall Pass Percentage	05	05	04	01	80.00	80.00

15

Result Passing Board (Supplementary) U. G. Program (III Semester under Autonomous) – (2021 Admitted) Department of Electronics and Communications Engineering

No.	Course Title	No. of Students Registered	No. of Students Appeared	No. of Students Passed	No. of Students Failed	Registered Pass %	Appeared Pass %
1	Complex Variables and Transforms	18	18	04	14	22.22	22.22
2	Electronic Devices and Circuits	06	06	01	05	16.67	16.67
3	Signals and Systems	28	28	07	21	25.00	25.00
4	Random Variables and Stochastic Processes	13	12	06	06	46.15	50.00
5	Digital System Design	10	10	01	09	10.00	10.00
	Overall Pass Percentage	36	35	07	28	19.44	20.00

16

Result Passing Board (Supplementary) U. G. Program (III Semester under Autonomous) – (2021 Admitted) Department of Electrical and Electronics Engineering

No.	Course Title	No. of Students Registered	No. of Students Appeared	No. of Students Passed	No. of Students Failed	Registered Pass %	Appeared Pass %
1	Numerical Methods and Transforms	10	10	07	03	70.00	70.00
2	Electronic Devices and Circuits	05	05	02	03	40.00	40.00
3	Electrical Circuit Analysis	02	02	02	00	100.00	100.00
4	DC Machines and Transformers	07	07	01	06	14.29	14.29
5	Power Generation and Transmission	03	03	02	01	66.67	66.67
	Overall Pass Percentage	17	17	08	09	47.06	47.06

17

#### Result Passing Board (Supplementary) U. G. Program (III Semester under Autonomous) – (2021 Admitted) Department of Mechanical Engineering

No.	Course Title	No. of Students Registered	No. of Students Appeared	No. of Students Passed	No. of Students Failed	Registered Pass %	Appeared Pass %
1	Numerical Methods and Transforms	15	14	03	11	20.00	21.43
2	Thermodynamics	05	05	03	02	60.00	60.00
3	Material Science and Metallurgy	11	11	03	08	27.27	27.27
4	Mechanics of Solids	06	05	05	00	83.33	83.33
5	Manufacturing Process	14	13	05	08	35.71	38.46
6	Material Science and Metallurgy Lab	01	01	01	00	100.00	100.00
7	Mechanics of Solids Lab	01	01	01	00	100.00	100.00
8	Manufacturing Process Lab	01	01	01	00	100.00	100.00
	Overall Pass Percentage	24	23	07	16	29.17	30.43

#### Result Passing Board (Supplementary) U. G. Program (III Semester under Autonomous) – (2021 Admitted) Overall Pass Percentage

		No. of S	Students	No. of Students	No. of Students	Registered	Appeared
No.	Program of Study	Registered	Appeared	Cleared all Courses	Failed	Pass Percentage	Pass Percentage
1	Civil Engineering	04	04	02	02	50.00	50.00
2	Computer Science & Engineering (CSE)	22	22	10	10	45.45	50.00
3	CSE (AI & ML)	01	01	00	01	00.00	00.00
4	CSE (Data Science)	05	05	04	01	80.00	80.00
5	ECE	36	35	07	28	19.44	20.00
6	EEE	17	17	08	09	47.06	47.06
7	Mechanical Engineering	24	23	07	16	29.17	30.43
	Overall Average Pass Percentage	109	105	38	67	34.86	36.19

19

### Result Passing Board (Supplementary) U. G. Program (III Semester under Autonomous) – (2020 Admitted) Department of Civil Engineering

No.	Course Title	No. of Students Registered	No. of Students Appeared	No. of Students Passed	No. of Students Failed	Registered Pass %	Appeared Pass %
1	Numerical Methods and Transforms	02	02	01	01	50.00	50.00
2	Building Planning and Drawing	02	02	02	00	100.00	100.00
	Overall Pass Percentage	03	03	02	01	66.67	66.67

20

#### Result Passing Board (Supplementary) U. G. Program (III Semester under Autonomous) – (2020 Admitted) Department of Computer Science and Engineering

No.	Course Title	No. of Students Registered	No. of Students Appeared	No. of Students Passed	No. of Students Failed	Registered Pass %	Appeared Pass %
1	Mathematical Foundations of Computer Science	01	01	00	01	00.00	00.00
2	Design and Analysis of Algorithms	01	01	00	01	00.00	00.00
3	Object Oriented Programming Through C++	04	04	03	01	75.00	75.00
4	Computer Organization	03	03	00	03	00.00	00.00
	Overall Pass Percentage	07	07	02	05	28.57	28.57

21

Result Passing Board (Supplementary) U. G. Program (III Semester under Autonomous) – (2020 Admitted) Department of Computer Science and Engineering (AI & ML)

No.	Course Title	No. of Students Registered	No. of Students Appeared	No. of Students Passed	No. of Students Failed	Registered Pass %	Appeared Pass %
1	Mathematical Foundations of Computer Science	01	01	00	01	00.00	00.00
2	Database Management Systems	01	01	01	00	100.00	100.00
3	Object Oriented Programming Through C++	04	04	02	02	50.00	50.00
	Overall Pass Percentage	04	04	02	02	50.00	50.00

22

#### Result Passing Board (Supplementary) U. G. Program (III Semester under Autonomous) – (2020 Admitted) Department of Computer Science and Engineering (DS)

No.	Course Title	No. of Students Registered	No. of Students Appeared	No. of Students Passed	No. of Students Failed	U	Appeared Pass %
1	Mathematical Foundations of Computer Science	01	01	00	01	00.00	00.00
2	Object Oriented Programming Through C++	01	01	00	01	00.00	00.00
	Overall Pass Percentage	01	01	00	01	00.00	00.00

23

Result Passing Board (Supplementary) U. G. Program (III Semester under Autonomous) – (2020 Admitted) Department of Electronics and Communications Engineering

No.	Course Title	No. of Students Registered	No. of Students Appeared	No. of Students Passed	No. of Students Failed	Registered Pass %	Appeared Pass %
1	Complex Variables and Transforms	09	09	00	09	00.00	00.00
2	Electronic Devices and Circuits	07	07	03	04	42.86	42.86
3	Signals and Systems	02	02	01	01	50.00	50.00
4	Random Variables and Stochastic Processes	03	03	03	00	100.00	100.00
5	Digital System Design	01	01	00	01	00.00	00.00
6	Digital System Design Lab	01	01	01	00	100.00	100.00
	Overall Pass Percentage	16	16	04	12	25.00	25.00

24

#### Result Passing Board (Supplementary) U. G. Program (III Semester under Autonomous) – (2020 Admitted) Department of Electrical and Electronics Engineering

No.	Course Title	No. of Students Registered	No. of Students Appeared	No. of Students Passed	No. of Students Failed	Registered Pass %	Appeared Pass %
1	Electrical Circuit Analysis	01	01	00	01	00.00	00.00
2	DC Machines and Transformers	02	02	02	00	100.00	100.00
	Overall Pass Percentage	02	02	01	01	50.00	50.00

25

#### Result Passing Board (Supplementary) U. G. Program (III Semester under Autonomous) – (2020 Admitted) Department of Mechanical Engineering

No.	Course Title	No. of Students Registered	No. of Students Appeared	No. of Students Passed	No. of Students Failed	Registered Pass %	Appeared Pass %
1	Numerical Methods and Transforms	07	07	00	07	00.00	00.00
2	Thermodynamics	06	06	01	05	16.67	16.67
3	Material Science and Metallurgy	05	05	00	05	00.00	00.00
4	Mechanics of Solids	05	05	05	00	100.00	100.00
5	Manufacturing Process	07	07	01	06	14.29	14.29
	Overall Pass Percentage	09	09	01	08	11.11	11.11

26

#### Result Passing Board (Supplementary) U. G. Program (III Semester under Autonomous) – (2020 Admitted) Overall Pass Percentage

	Program of Study	No. of Students		No. of Students	No. of Students	Registered	Appeared
No.		Registered	Appeared	Cleared all Courses	Failed	Pass Percentage	Pass Percentage
1	Civil Engineering	03	03	02	01	66.67	66.67
2	Computer Science & Engineering (CSE)	07	07	02	05	28.57	28.57
3	CSE (AI & ML)	04	04	02	02	50.00	50.00
4	CSE (Data Science)	01	01	00	01	00.00	00.00
5	ECE	16	16	04	12	25.00	25.00
6	EEE	02	02	01	01	50.00	50.00
7	Mechanical Engineering	09	09	01	08	11.11	11.11
	Overall Average Pass Percentage	42	42	12	30	28.57	28.57

27

#### Result Passing Board (Regular / Supplementary) U. G. Program (V – 2020 Admitted & III – 2021 & 2020 Admitted) Autonomous) Overall Results

NL	$\mathbf{D}$	No. of S	Students	No. of Students	Pass % against	Pass % against
N	D. Program of Study (U. G.)	Registered	Appeared	Cleared all Courses	registered	appeared
1	B. Tech. (Semester V - Supplementary)_2021 Admitted	47	46	30	63.83	65.22
2	B. Tech. (Semester III - Supplementary) _2021 Admitted	109	105	38	34.86	36.19
3	B. Tech. (Semester III - Supplementary) _2020 Admitted	42	42	12	28.57	28.57

28

## Result Passing Board (Regular) P. G. Program\_MBA (III Semester under Autonomous) – (2021 Admitted)

No-	Course Title	No. of S	tudents	No. of Students	Pass Percentage	Pass Percentage
No.	Course Title	Registered	Appeared	Passed	against registered	against appeared
1	Operations Research	97	96	95	97.94	98.96
2	Human Resource Planning	97	96	96	98.97	100.00
3	Compensation Management	97	96	96	98.97	100.00
4	Industrial Relations	97	96	94	96.91	98.95
5	Investment and Portfolio Management	39	38	38	97.44	100.00
6	Banking and Financial Services	39	38	36	92.31	94.74
7	Cost Management	39	38	37	94.87	97.37
8	Consumer Behavior & Customer Relationship Management	09	09	09	100.00	100.00
9	Sales and Distribution Management	09	09	09	100.00	100.00
10	Advertising and Brand Management	09	09	09	100.00	100.00

29

## Result Passing Board (Regular) P. G. Program\_MBA (III Semester under Autonomous) – (2021 Admitted)

Ma	Course Title	No. of Students		No. of Students	Pass Percentage	Pass Percentage
No.		Registered	Appeared	Passed	against registered	against appeared
11	Supply Chain Management	39	38	38	97.44	100.00
12	Enterprise Resource Planning	39	39	39	100.00	100.00
13	Purchasing and Material Management	39	39	38	97.44	97.44
14	Data Mining for Business Decisions	10	10	10	100.00	100.00
15	Web Designing	10	10	10	100.00	100.00
16	Business Analytics	10	10	10	100.00	100.00
17	Industrial Project (Based on Summer Internship)	97	97	97	100.00	100.00

30

#### Result Passing Board (Supplementary) P. G. Program\_MBA (III Semester under Autonomous) – (2020 Admitted)

Me	Course Title	No. of Students		No. of Students	Pass Percentage	Pass Percentage
No.		Registered	Appeared	Passed	against registered	against appeared
1	Operations Research	05	04	04	80.00	100.00
2	Compensation Management	01	01	01	100.00	100.00
3	Cost Management	01	01	01	100.00	100.00
4	Enterprise Resource Planning	02	02	02	100.00	100.00
5	Purchasing and Material Management	01	01	01	100.00	100.00

31

#### Result Passing Board (Regular) P. G. Program\_MBA (I Semester under Autonomous) – (2022 Admitted)

Nia	Course Title	No. of Students		No. of Students	Pass Percentage	Pass Percentage
No.		Registered	Appeared	Passed	against registered	against appeared
1	Management Theory and Organization Behavior	122	120	119	97.54	98.17
2	Quantitative Analysis for Business Decisions	122	120	112	91.80	93.33
3	Managerial Economics	122	120	120	98.36	100.00
4	Business Environment	122	119	117	95.90	96.32
5	Accounting for Managers	122	119	117	95.90	96.32
6	Business Communication and Soft Skills	122	120	118	96.72	98.33
7	Legal Aspects of Business	122	120	120	98.36	100.00
8	Business Communication and Soft Skills - Lab	122	120	120	98.36	100.00

32

## Result Passing Board (Supplementary) P. G. Program\_MBA (I Semester under Autonomous) – (2021 Admitted)

No	Course Title	No. of Students		No. of Students	Pass Percentage	Pass Percentage
No.		Registered	Appeared	Passed	against registered	against appeared
1	Management Theory and Organization Behavior	03	03	03	100.00	100.00
2	Quantitative Analysis for Business Decisions	07	06	05	71.43	83.33
3	Managerial Economics	01	01	01	100.00	100.00
4	Business Environment	09	09	09	100.00	100.00
5	Accounting for Managers	10	10	09	90.00	90.00
6	Business Communication and Soft Skills	07	07	07	100.00	100.00
7	Legal Aspects of Business	05	05	05	100.00	100.00
8	Business Communication and Soft Skills - Lab	02	02	02	100.00	100.00

33

## Result Passing Board (Supplementary) P. G. Program\_MBA (I Semester under Autonomous) – (2020 Admitted)

No		No. of St	udents	No. of Students	Pass Percentage	Pass Percentage	
No.	Course Title	Registered	Appeared	Passed	against registered	against appeared	
1	Quantitative Analysis for Business Decisions	02	01	01	50.00	100.00	
2	Managerial Economics	01	00	00	00.00	00.00	
3	Accounting for Managers	01	01	01	100.00	100.00	
4	Legal Aspects of Business	01	01	01	100.00	100.00	

34

#### Result Passing Board (Regular / Supplementary) P. G. Program (III & I Semester under Autonomous) Overall Results

No	Program of Study (P, C)	No. of St	tudents	No. of Students	Pass Percentage	Pass Percentage
No.	Program of Study (P. G.)	Registered	Appeared	Cleared all Courses	against registered	against appeared
1	MBA (Semester III - Regular)_2021 Admitted	97	94	91	93.81	96.81
2	MBA (Semester III - Supplementary) _2020 Admitted	07	06	06	85.71	100.00
3	MBA (Semester I - Regular) _2022 Admitted	122	119	110	90.16	92.44
4	MBA (Semester I - Supplementary)_2021 Admitted	19	18	16	84.21	88.89
5	MBA (Semester I - Supplementary)_2020 Admitted	04	02	02	50.00	100.00

35



36

# **Thank You**