

# Monthly Information System (MIS) April – May 16, 2022

1

# **Key Highlights**

 NBA visit for the programs of study viz. CSE, ECE, EEE and Mechanical Engineering was over during May 06 – 08, 2022 and waiting for the result

2

- Received the QS I –Gauge E-Learning Excellence for Academic Digitization (E Lead) Certificate from the Hono' ble Cabinet Minister Smt. Smriti Irani, Union Minister for Women and Child Development, New Delhi on May 12, 2022 and Mr. Varma, TPO received the Citation
- Signed MoU with the following organization for academic collaborations
  - Vihaan Electrix, Visakhapatnam
  - Tech Team Solutions, Visakhapatnam
  - HMI Engineering Services (Hirawat Group), Visakhapatnam
  - ImageInnovate Solutions, Visakhapatnam
- The Department of ECE organized a one-day workshop on ML & DL using Python on April 29, 2022, for the students of ECE
- The Department of Mechanical Engineering organized a Guest Lecture on Solar Desalination taking the support of Prof. S. S. R. Kousik, NIT Puducherry on April 30, 2022

# **Key Highlights**

- The department of TPO organized placement pool drive with the help of Tilicho Labs on April 24, 2022
- Inaugurated the Buddica Centre (Sponsored Laboratory) on April 23, 2022, and Buddica sponsored 5 computers at Phase I
- Celebrated Hostel Day on April 23, 2022
- The Department of Mechanical Engineering organized a webinar on Career Opportunities after Graduation on April 15, 2022, taking the support of Mr. Ankit Goyal, Unacademy

3

- NSS organized Blood Donation Camp with the help of Lions Club, Visakhapatnam on April 08, 2022
- As of now 9 weeks of industrial training at CEMS, Visakhapatnam was provided to the students of ECE, EEE and Mechanical Engineering (Second Year) and 3-4 more weeks of training is left over in the field of Induction Motors, Mechatronics and Embedded Systems
- As of now 9 weeks of training related to Python was completed for 100 students of second year CSE, CSE (AI & ML) and CSE (DS) through Buddica

#### **Quality Initiatives**

- The Teaching Learning process, especially the assessment pattern pertaining to Skill Oriented Course is completely tightened with "Lite and Tight" model, similar to Finland education system promoting active learning strategies using LMS
- Introduction of industry experts for assessing the learning outcomes pertaining to the courses of Skill Oriented Category
- Received QS iGauge E-Lead Certification



4

NSRIT

NSRIT RECEIVING ACADEMIC DIGITILIZATION EXCELLENCE CERTIFICATION FROM QS I - GAUGE HON'BLE CABINET MINISTER SMT. SMIRITI IRANI UNION CABINET MINISTER, WOMEN & CHILD DEVELOPMENT PRESENTING THE CERTIFICATE, MAY 12, 2022, NEW DELHI

## Academic Performance (Internal & External) 2021 - 2022

No.	Tests / Examinations	Target	Overall pass percentage							
		J	First Year (ODD)	Second year	Third year	Fourth year				
1	Internal Assessment Test #1	85%	72%	72%	63%	73%				
2	Internal Assessment Test #2	85%	73%	-	-	-				
3	End Semester Examinations	85%	64%	-	-	-				

5

NSRIT

Note: First year even semester is JUST ON. Sem. IV, VI and VIII, mid-term II test starts on May 30, 2022

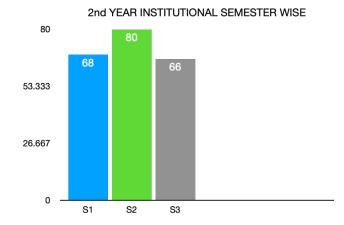
# Forthcoing Admission Plan (2022 – 2023)

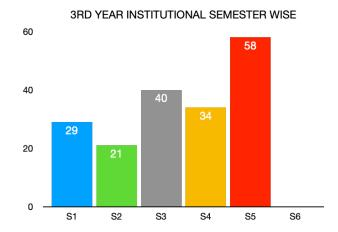
- Similar Admission Meritorious Plan may be continued for the forthcoming year too
- Limited Hoardings at one or two places (One opposite to CMR Central Mall and other one at our choice of our discussion)

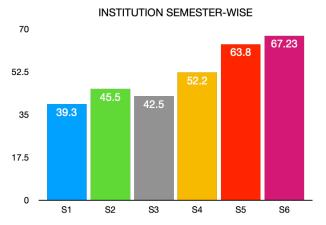
6

- Wide dissemination through bus panels this time
- Digital Promotion (Rs. 2, 00, 000)
- Buddy Referral
  - CSE and allied programs (Less than 10000 Ranks, Rs. 10, 000/- per candidate on fee concession)
  - ECE, EEE (Less than 15000 Ranks, Rs. 7500 per candidate on fee concession)
  - CE and ME (Less than 25, 000 Ranks, Rs. 5000 per candidate on fee concession)
- 5K Run (Run for Unity) Mini Marathon at RK Varun Beach (Branding & Visibility)
- Introduction of Tablet PC for all students of first year with free CANVAS (LMS) License
- Placement Day Celebration and Performers Day Celebration on May 28, 2022

# Academic Performance (Internal & External) 2021 - 2022







7

NSRIT

#### **Mitigation Plan**

- 1. Coaching Class for Mathematics I and II, Physics and Chemistry for 10 days
- 2. Remedial Classes started for present students of first year with limited attachment to faculty till supplementary examinations which is likely to fall in another one month
- 3. Model Test / Exam Series are also planned from May 16, 2022 May 28, 2022 for all difficult courses of II, III and IV years during post lunch

# Academic Performance (Overall Status of B. Tech. I Year)

No.	Program	Appeared Strength	All Pass	Percentage	With 1 Backlog	With 2 Backlog	With 3 Backlog	> 3
1	Civil Engineering	24	12	50.00 (67%)	06	05	01	0
2	Computer Science & Engg.	129	86	66.67 (60%)	17	17	10	01
3	Electronics & Communication Engg.	126	86	68.25 (65%)	19	10	05	06
4	Electrical & Electronics Engg.	52	36	69.23 (93 %)	08	06	02	04
5	Mechanical Engineering	42	16	38.10 (76%)	16	05	03	04
6	CSE (AI and ML)	33	25	75.76 (63%)	04	03	01	0
7	CSE (Data Science)	33	20	60.61 (62%)	08	03	01	01
	Total	439	281	64.01 (69%)	78	49	23	16

8

# Academic Performance (Overall Status of B. Tech. II Year)

No.	Program	Strength	All Pass	Percentage	With 1 Backlog	With 2 Backlog	With 3 Backlog	> 3
1	Civil Engineering	34	24	70.58	4	2	0	4
2	Computer Science & Engg.	140	91	65.00	15	12	7	15
3	Electronics & Communication Engg.	33	14	42.42	9	3	1	6
4	Electrical & Electronics Engg.	35	19	54.28	11	3	0	2
5	Mechanical Engineering	140	89	63.57	20	6	5	20
6	CSE (AI and ML)	35	18	51.42	5	1	1	10
7	CSE (Data Science)	68	30	44.11	19	8	2	9
	Total	485	285	60%	83	35	16	66

9

# Academic Performance (Overall Status of B. Tech. III and IV Years)

No.	Program	Strength	All Pass	Percentage	With 1 Backlog	With 2 Backlog	With 3 Backlog	> 3
1	Civil Engineering	32	11	36.66	4	2	6	9
2	Computer Science & Engg.	120	36	30	18	15	7	44
3	Electronics & Communication Engg.	109	17	15.59	20	7	10	55
4	Electrical & Electronics Engg.	26	6	23.07	7	5	2	6
5	Mechanical Engineering	116	32	27.58	23	22	4	35
	Total	403	102	25.31	72	51	29	149
1	Civil Engineering	42	31	73.80	2	5	0	4
2	Computer Science & Engg.	125	77	61.60	13	11	5	19
3	Electronics & Communication Engg.	109	50	45.87	18	11	9	21
4	Electrical & Electronics Engg.	58	26	44.82	14	5	1	12
5	Mechanical Engineering	139	67	48.92	25	18	6	23
	Total	473	251	53.06	72	50	21	79

10

# Overall Attendance Snapshot (Nov. 2021) – Academic Year 2021 – 2022 (Till April 2022) – Without Presumptive Attendance

	Details				2 <sup>nd</sup>	2 <sup>nd</sup> Year				3 <sup>rd</sup> Year					4 <sup>th</sup> Year					
Ne	Dragram	Students	<{	65%	65%	- 75%	>7	5%	<6	<b>&lt;65%</b> 65% - 75% >75%			<	< 65% 65% - 75% >75%						
No.	Program	Strength	No	%	No.	%	No	%	No.	%	No	%	No.	%	No.	%	No.	%	No.	%
1	CE	103	5	15.2	6	18.2	22	66.7	21	75	1	3.6	6	21.4	34	81.0	4	9.5	4	9.5
2	CSE	385	22	15.7	33	23.6	85	60.7	35	29.2	34	28.3	51	42.5	42	33.6	25	20.0	58	46.4
3	ECE	355	17	12.1	40	28.6	83	59.3	12	11.3	32	30.2	62	58.5	1	0.9	31	28.4	77	70.6
4	EEE	118	2	5.9	6	17.6	26	76.5	1	3.8	5	19.2	20	76.9	6	10.3	20	34.5	32	55.2
5	ME	324	19	27.9	22	32.4	27	39.7	76	65.5	19	16.4	21	18.1	103	73.6	18	12.9	19	13.6
6	CSE (M)	32	8	25.0	18	56.3	6	18.8		-	-	-	-	-	-		-		-	-
7	CSE (DS)	35	3	8.6	9	25.7	23	65.7	-	-	-	-	-	-	-	-	-		-	-
	Total	1352	79	16.4	91	18.9	299	62.0	165	41.7	96	24.2	135	34.1	191	40.3	127	26.8	156	32.9

11

# Overall Attendance Snapshot (Nov. 2021) – Academic Year 2021 – 2022 (Till May 28, 2022) - With Presumptive Attendance

	Details	5			2 <sup>nd</sup>	2 <sup>nd</sup> Year			3 <sup>rd</sup> Year					4 <sup>th</sup> Year						
Ne	Drogram	Students	<6	65%	65% ·	- 75%	>7	5%	<6	5%	65% - 75%		>75%		< 65%		65% - 75%		>75%	
No.	Program	Strength	No	%	No.	%	No	%	No.	%	No	%	No.	%	No.	%	No.	%	No.	%
1	CE	103	5	15.2	6	18.2	22	66.7	8	28.6	14	50.0	6	21.4	0	0.0	3	7.1	39	92.9
2	CSE	385	22	15.7	33	23.6	85	60.7	8	6.89	26	21.7	82	68.3	8	6.4	33	26.4	84	67.2
3	ECE	355	17	12.1	40	28.6	83	59.3	2	1.9	20	18.9	84	79.2	1	0.9	31	28.4	77	70.6
4	EEE	118	2	5.9	6	17.6	26	76.5	0	0.0	1	3.8	25	96.2	0	0.0	8	13.8	50	86.2
5	ME	324	19	27.9	22	32.4	27	39.7	5	4.3	25	21.6	86	74.1	0	0.0	35	25.0	105	75.0
6	CSE (M)	32	8	25.0	18	56.3	6	18.8	-	-	-	-	-	-	-		-		-	-
7	CSE (DS)	35	3	8.6	9	25.7	23	65.7	-	-	-	-	-	-	-	-	-	-	-	-
	Total	1352	79	16.4	91	18.9	299	62.0	23	6.8	86	21.7	283	71.5	9	1.9	110	23.2	355	74.9

12

### **Faculty Participation in Professional Development Activities**

		Online	Faculty			F	DP	
No.	Name of the faculty	certification course	internship	Conference	Workshop	3 Day	5 day & above	Total
1	Civil Engineering	0	0	2	2	2	0	6
2	Computer Science and Engineering	0	0	0	0	0	2	2
3	Electronics and Communication Engineering (ECE)	0	0	1	2	0	0	3
4	Electrical and Electronics Engineering (EEE)	0	0	0	1	0	9	10
5	Mechanical Engineering	2	0	0	0	0	2	4
6	Master of Business Administration (MBA)	0	0	0	0	0	0	0
7	Freshman Engineering Department (i.e. BS & H)	0	0	0	2	4	0	6

13

NSRIT

All members of faculty have registered for NPTEL courses. And the status will be updated once it is done after review with one-to-one faculty

# Faculty Development Programs Organized by the Department

		Sponsoring	Amount	Duration of	the program	Details of external resource	No. of
No.	Name of the program	agency/Funding agencies, if any	sanctioned (Rs. In Lakhs)	From	То	persons	No. of participants
1	Master OBE	Self-supported	-	Sep. 18, 2021	Continuous	Internal Resources	All faculty
2	Faculty Grooming	Self-supported	-	Sep. 18, 2021	Continuous	Internal Resources	All faculty
3	Basics of Power Systems	Institute sponsored	Rs. 50, 000	Sep.19, 2021	Dec. 2021	Mr. U. V. V. Bhaskar, CEMS	1
4	Design of Electronic Circuits	Institute sponsored	Rs. 50, 000	Sep.19, 2021 Dec. 2021		Mr. K. Poorna Chandra, CEMS	2
5	NXCAD	Institute sponsored	Rs. 50, 000	Sep.19, 2021	Dec. 2021	Mr. S. Satish, CEMS	2
6	Faculty Grooming	Institute Supported	-	Nov. 06, 2021	Nov. 06, 2021	Internal Resources	All faculty

14

# **Student Training Programmes**



		Mode of training	Year of	No. of	Details of external	Da	te
No.	Name of the training	(Online / Offline)	study	students	resources, if any	From	То
1	Embedded Systems (80 Hours)	Offline	II	64	CEMS	05.03.2022	26.03.2022
2	Hands on practice on Induction motors (120 Hours)	Offline	&	60	CEMS	05.03.2022	26.03.2022
3	Concepts of Ship Design and NX CAD (80 Hours)	Offline	II	60	CEMS	05.03.2022	26.03.2022
4	TILICHO Labs Training Program	Offline	IV	2	TILICHO Labs	02.03.2022	30.03.2022
5	One Credit course on Data Analytics	Offline	Ш	102	BUDDICA Software India Pvt.Ltd	05.03.2022	19.03.2022
6	Wipro Training	Online	IV	01	Wipro IT Services	10.03.2022	30.03.2022

### **Research & Development (Till April 2022)**

No.	Key Performance Indicators (KPIs)	Nos.	Faculty involved	1
1	Project proposal submitted	2	1	2
2	Papers submitted to conference	2	2	3
3	Papers presented in conference			2
4	Papers submitted to Scopus Indexed Journals	1	1	-
5	Papers accepted / published in Scopus Indexed Journals	01	01	N
6	Papers submitted to SCI Indexed Journals	5	1	
7	Papers accepted / published in SCI Indexed Journals	6	4	(
8	No. of working paper series	14	4	ļ
9	No. of project proposals under preparation	4	3	E E

Only	Prin	cipal investig	gators (	PI), f	irst autho	ors alone
shall	be	considered	under	the	column	"Faculty
Involv	/ed"					

16

NSRIT

- 2. In case if the same faculty involved in multiple KPIs, it shall be mentioned under the column "Nos"
- 3. Working paper series are the papers that are being prepared by the members of faculty for submission
- 4. List of projects <u>Click here</u>
- 5. List of papers published (Scopus and SCI) <u>Click</u> <u>here</u>

#### Till April 2022

No. of Paper Publications: 12 Scopus: 05 SCI: 09 Scopus: 01 Conference: 1, Other 01

April 2022: 1 Scopus: 0 SCI: 1 Publons and Clasrivat: 01

### **Placement Snapshot**

	Total Students	Eligible	Job Offers	Single			C	CTC in Lakhs		
	Strength	Students		Offers	Strength	Eligible	Minimum	Maximum	Average	
Civil Engg.	42	33	15	11	26%	33%	1.8	3.6		
EEE	59	30	87	46	77%	153%	2.5	6.5	3.6	
Mechanical Engg.	143	94	172	111	77%	118%	1.8	6.5	3.6	
ECE	110	65	121	65	59%	100%	2.5	6.5	3.6	
CSE	126	87	186	93	73%	106%	2.5	6.5	3.6	
Total	480	309	581	326	67%	108%	1.8	6 .5 L	4	

17

NSRIT

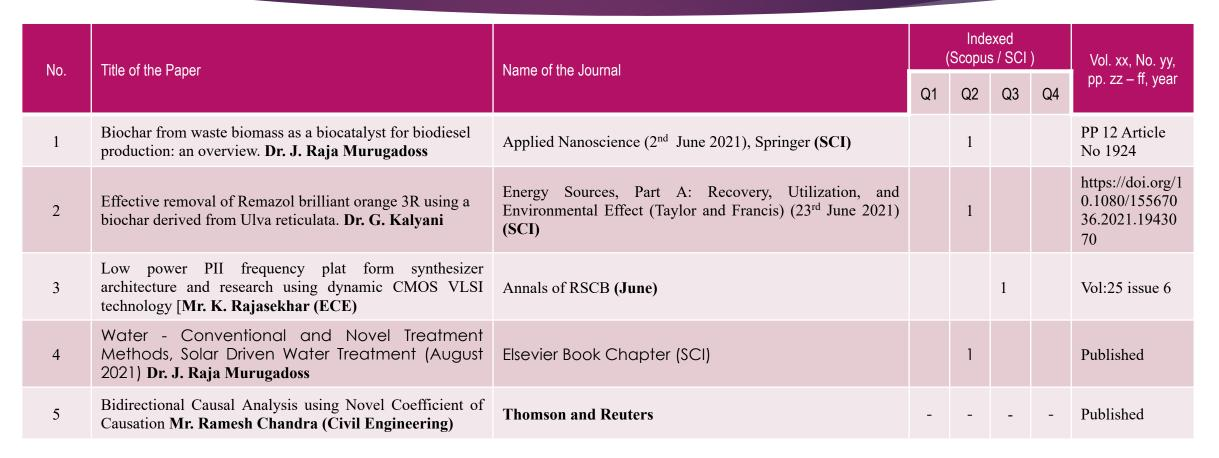
#### **Note**: Results awaited from ITS, Wiley MThree, WIPRO, TCS.Total No. of offers > 3.2: 306 Offers

# **Project Proposals Submitted (No recent updates)**



No.	Title of the Project	Date of submission	Funding Agency	Scheme	Grant Amount (Rs. In Lakhs)	PI and Co - PI
1	Improving Detection Capability of Ground-Penetrating Radar Using a Deep Convolutional Neural Network	06-03-2021	SERB	Core Research Grant	21.43	Dr. K. Ravi Kumar (ECE)
2	Non-Isothermal Step Rolling Cum Cold / Cryo Rolling of 7xxx Al-12Zn-3Mg- 2.5Cu Alloy with addition of 0.5% SC and Its Structure-Property Relation	09-07-2021	DST (TPN / 65535 )	NANO TECHNOL OGY	15.30	Dr. VV Ravi kumar (ME) ( PI) Dr. K. Raghu Ram Mohan reddy (ME) (Co-PI)
3	Design of Hybrid Costas Codes and Implementing Multi-Objective Grasshopper Optimization Algorithm for Improving Range Resolution in RADAR" (File. No. CRG/2022/008700.)	04.05.2022	DST	CRG	33.10	Dr. K. Ravi Kumar (ECE)

#### **Research Paper Publications**



19

NSRIT

BACK

Note: '1' refers to Scopus; '2' refers to SCI; '3' refers to ESCI. Q1...Q4 refers to the quartile where journal is placed at the time of publications.

# April – May 16, 2022

# **Thank You**

20